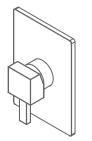
LACAVA



KUBISTA built-in bath/shower mixer 14PB1.L.S

Specifications:

Installation: built-in wall mount Exterior Dimensions: W: 5 1/8" H: 7 1/4"

Material: solid brass construction with ceramic

disc cartridge

Water use: 4.67 GPM (60 PSI)
Finishes: CR - polished chrome

NI - brushed nickel

Fittings included: Rough-in # VPB1

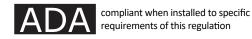
and trim # 14PB1.L.S-A

Features:

- pressure balancing valve
- rectangular backplate
- lever handle
- mixing valve regulates volume
- anti-scald protection & temperature regulation for flow rates as low as 1.75 GPM
- screwdriver service stops
- finished wall must be flush with mudguard as marked (1/2" adjustment possible and no extensions available)

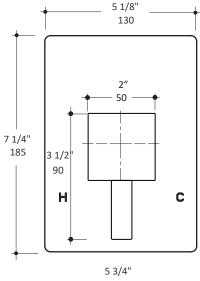
Codes + Standards:

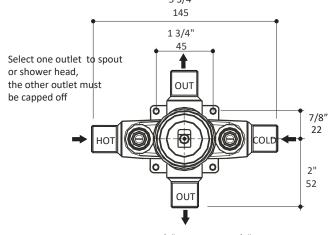
- Meets and exceeds applicable national codes and standards
- CAL-Green compliant

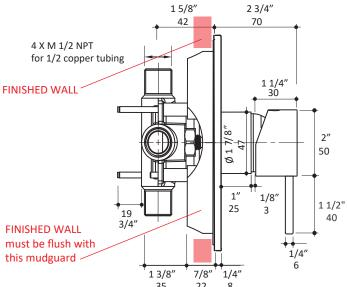


Recommended Items:

- Replacement parts:
 - VPB1 rough-in
 - 14PB1.L.S-A trim
 - VPB1-C ceramic cartridge







LACAVA reserves the right to revise any dimension or information on this sheet without notice. Dimensions are nominal and may vary within an industry accepted tolerance of 1/4".

Drawings provided herein are meant to give the user an idea of the product and are not made to scale. Location of plumbing is meant for reference, your specific application may vary.

Revised: 12/19/2018