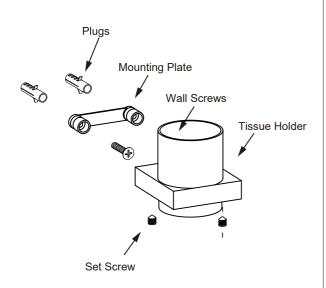
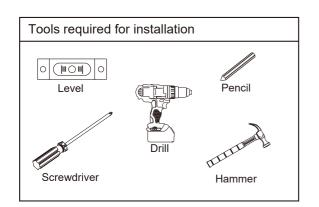
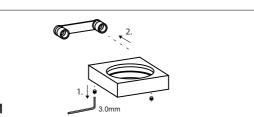
## KARTNERS BATHROOM ACCESSORIES

**BERLIN COLLECTION TUMBLER W/HOLDER** 232660

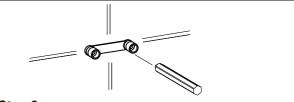






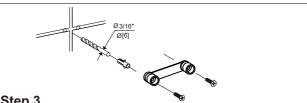


Loosen the set screw on the accessory and remove the backing plate. Position the accessory against the wall and mark outline with pencil.



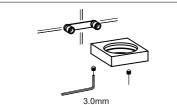
## Step 2

Position the backing plate flat side down on the wall and mark holes with pencil.



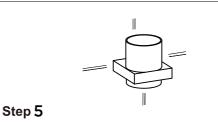
## Step 3

Predrill 3/16" holes on the wall to fit wall plugs. Insert wall plugs into the wall. Position backing plate flat side down over the plugs and install screws.



## Step 4

Slide the accessory onto the backing plate and tighten the set screw using Allen key provided.



Put the glass tumbler into the holder.