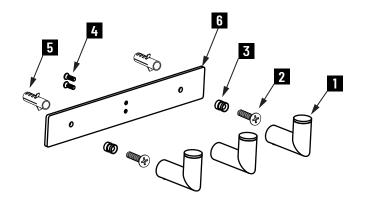
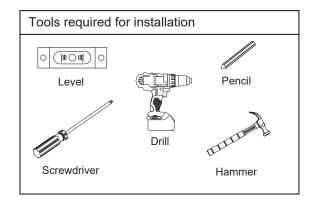
OSLO COLLECTION

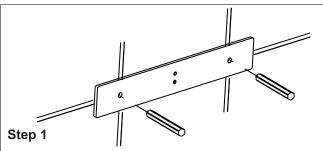
TRIPLE ROBE HOOK

144134-3

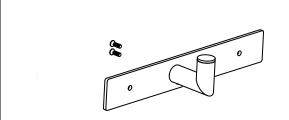


- 1.Robe Hook x 3
- 2.Wall Screw x 2
- 3.Bracket x 2
- 4.Sunk Screw x 2
- 5.Plug x 2
- 6.Backing x 1



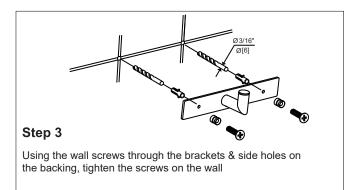


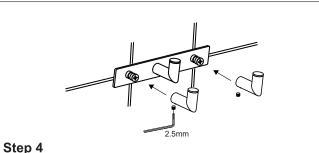
Position the backing on the wall and mark holes with pencil. NOTE: Smooth surface at the front side



Step 2

Divide the 3 hooks by 2X side hooks and 1X middle hook, and fix the 1 middle hook by sunk screws





Fix the side hooks on the brackets, and tighten the set screws using Allen key provided