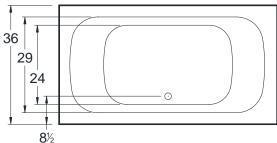
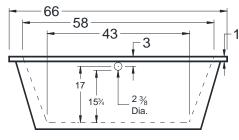
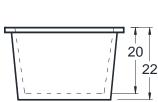


Always check the website for the most updated specifications: www.americh.com







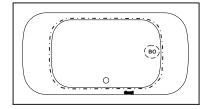


All bathtub dimensions are ± 1/2"

Airbath System II

Blower must be remotely located

(Diagram is required for custom blower connection locations)



LEGEND:



BLOWER OUTLET



REMOTE CONTROL (INVISIBLE MAGNETIC HOLDER)

STANDARD EQUIPMENT:

- Americh Remote Control (with AirBath System only)
- Integral Waste & Overflow in polished chrome trim
 Note: Available with PB, PN, SN, or ORB trim at no
 additional charge if specified at time of order. (Requests
 after order is shipped are subject to \$75 charge for trim.)

INSTALLATION TIPS

- Install product according to Owners Manual and local codes.
- Hot water supply should be 65-75% of tub capacity or greater.
 Always consult your local plumber for recommendations as installations will vary.

DIMENSIONS

66" x 36" x 22" (1676 x 914 x 559 mm) Gallon to Overflow = 75 (Liters = 284)

MATERIAL: Acrylic (All Americh Standard Colors)

Dual Color Available (Premium Color Upcharge)

TUB FLOOR: Textured

Undermount: No

OPTIONAL ACCESSORIES

- Pillows: 13" Angle
- Linear Overflow

CODES AND COMPLIANCE

Americh products meet or exceed these standards:

- Underwriters Laboratories (UL)
- Underwriters Laboratories Canada (cUL)
- Canadian Standards Association (CSA)
- ANSI Z124.1

Contact Americh for additional approvals.